TruChart Reporting Basics

Brogan Knudsen Senior Manager, Client Success

09/29/2023



Agenda



Smart Table Navigation

Reporting Favorites

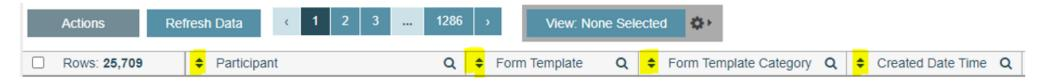
Conclusion



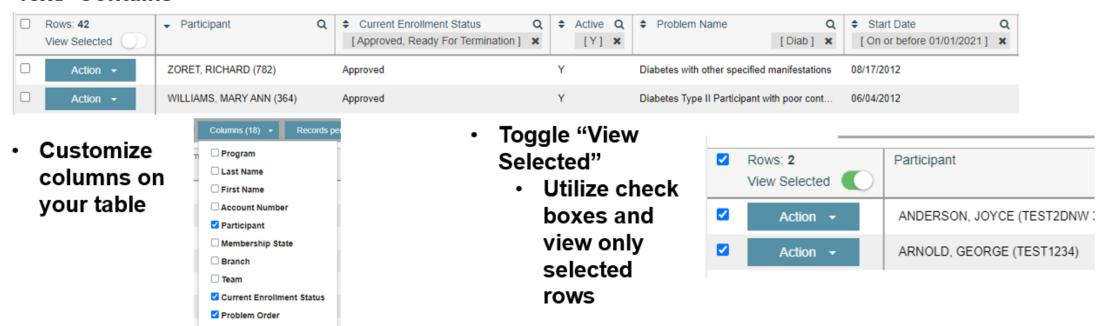
Smart Table Navigation



Sort in ascending or descending order



 Multiple filter options – Single Select, Multi-Select, Date Ranges, Free Text/"Contains"

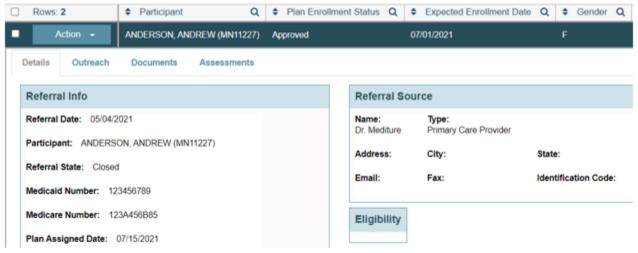


Smart Table Navigation - Continued



- Re-arrange columns in your preferred order
- Download to excel downloads as displayed on the smart table
- Save your own custom views or share them with your organization
- Expand rows to view more details
- Embedded charts







Form Reports

- Location: Care Management > Form Reports
 - Forms
 - Pull all forms in system by Template, Signed/Not Signed, Amended, Created date, and Form Template Category
 - Useful for auditing and finding data quickly
 - Requisitions
 - See all Ctd Service and Procurement Requisitions in the system
 - Filter by Status, Vendor, Participant, Reporting Type/Specialty, and Units Fulfilled
 - Useful for Order Tracking closing the loop and following up with vendors





Form Reports

- Location: Care Management > Form Reports
 - Encounters
 - See all encounters in the system
 - Filter by Encounter Type, Provider, Encounter Reason, Charge Ticket, Encounter Status
 - Useful for auditing and telehealth





LIFEplan Problems

- Location: Care Management > Patient
 - See all LIFEplan problems
 - Filter by Active status
 - Filter by Participant Enrollment status
 - Filter by problem name to help determine if ICD-10 codes have been added
 - Determine active Dx with your current population –
 e.g., how many of my participants have Diabetes?





Memberships

- Location: Care Management > Patient
 - 78 columns available
 - Demographic data
 - Enrollment data
 - Admission Summary data
 - Default Pharmacy New





Orders/Authorizations/Requisitions Report

- Location: Utilization Management > Reports > Order Authorization
 - Includes data related to the Order, Authorization, and Requisition
 - Use to close the loop from order through service provided
 - Helpful for CMS monitoring report






Admit Reports

- Location: Care Management > Admit Reports
 - Emergent Visits, Hospitalizations, and Extended Care
 - Filter by Vendor, Admission date, Participant
 - View by Participant or Summary of Total Population
 - Discharge disposition e.g., how many Emergency Room visits resulted in participant discharge home vs LTC or Hospital, etc.





Thank you!

